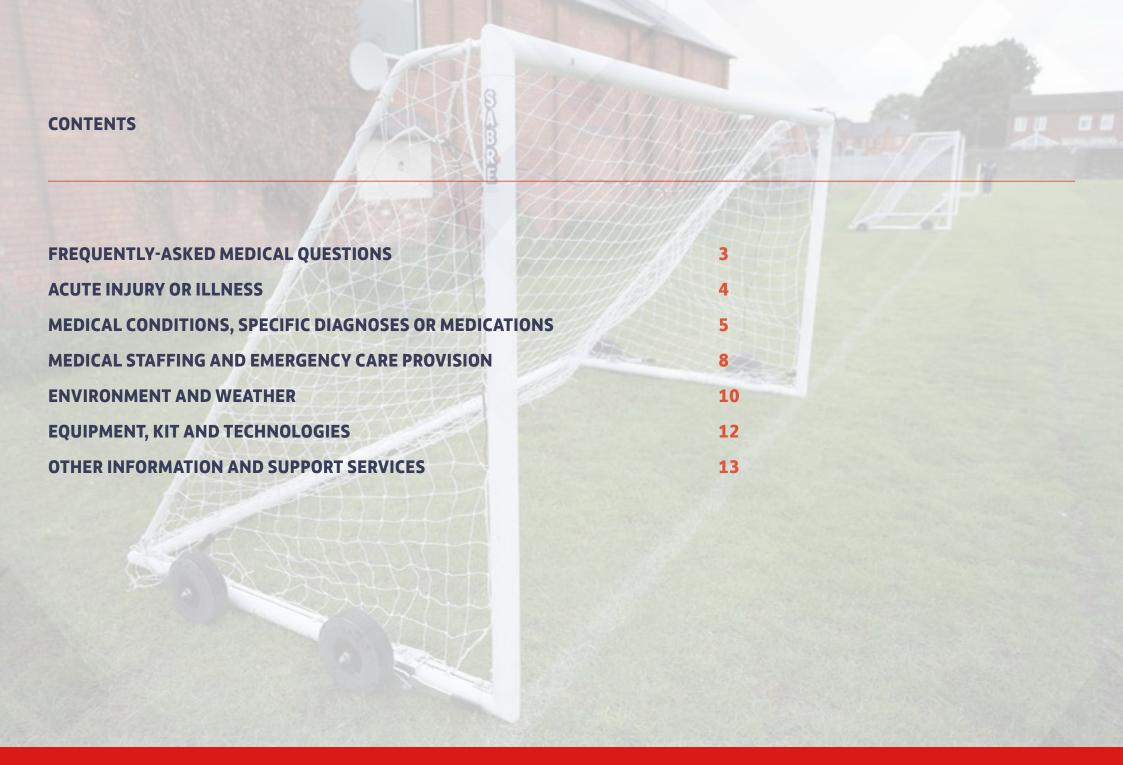




Version: 1.0

Published: MARCH 2023

FOR ALL



FREQUENTLY-ASKED MEDICAL QUESTIONS

The FA receives various questions and queries related to clinical medicine and associated topics across all levels of the game.

While each query may necessitate an individualised approach to player care, this document is intended to support individuals or clubs by signposting them to relevant information and further resources.

This guidance is for general information only and does not replace any Government, NHS or UKHSA guidance. Nor does it replace any medical advice which may have been provided by a suitable healthcare professional for your specific circumstances.

While efforts have been taken to ensure the accuracy of this guidance at the time of publication, you are reminded that medical guidance can change from time to time. It is recommended that you take steps to ensure that you are aware of and keep up to date with the latest information and best practice.

Please note, where any pre-existing illness or injuries exist, they should be discussed with

the club or football programmes first aider, health and safety officer and/or medical officer so that the Medical Emergency Action Plan (MEAP) can be updated accordingly. This should be reviewed and completed prior to each football season.

Click <u>here</u> to download an editable template for club MEAP, which also includes a Medical Consent Form and a Player Injury Report Form.

Please note that any resources referred to within these FAQs will be reviewed regularly, as relevant knowledge and information may change as new information, guidelines or research is published.




ACUTE INJURY OR ILLNESS

How should I manage an injury sustained whilst playing football?

- Injuries and illness can occur during any sporting activity and should be managed as they would be if they occurred in school, a workplace or normal daily living.
- The acute principles of soft tissue injury involve PRICE:
 - PROTECT: Protection from further damage or injury.
 - REST: Stop playing and avoid physical activity until you have sought appropriate medical support.
 - ICE: Ice can be applied with a barrier between the skin and ice between 10-15 minutes at a time.
 - COMPRESSION: Use elastic compression bandages, applied above, over and below the injury, during the day to limit swelling.
 - ELEVATION: Keep the injured body part raised where possible to reduce swelling.

- An acute illness or injury may be severe enough to require emergency medical support, in which case the player or another person should contact their clubs first point of contact for first aid and/or other appropriate medical services within the club's Medical Emergency Action Plan (MEAP).
 Click here to find a template for a club MEAP, which also contains Medical Consent Form and a Player Injury Report Form.
- Where required, further medical support may be required from an appropriately trained specialist related to the medical problem in question. The player (or their parent/guardian) should speak with their established local specialist service or ask for onward referral via their GP.
- A record of the injury and any actions taken should be kept and passed on to the appropriate person at the club or organisation. See above for a link to the template of a Player Injury Report Form.



MEDICAL CONDITIONS, SPECIFIC DIAGNOSES OR MEDICATIONS

I have a diagnosed medical problem. Is it safe for me to play football?

- The benefits of regular physical activity for people living with long term health conditions are well established. Exercise has consistently proven to be good for both physical and mental health and is used, in combination with standard medical care, in the primary prevention and treatment of many chronic medical conditions.
- Football, as a team sport, can also help contribute to the development of wider social skills such as teamworking and communication.

- People with long-term conditions are often fearful of worsening their condition or experiencing potentially undesired consequences from playing sport. In fact, when physical activity levels are increased gradually, and where necessary supported by medical professionals, the risk of serious adverse events is very low.
- Where appropriate, an additional risk assessment may be required from the club or football programme with whom the player or participant is registered. This may include the requirement for a 'doctor's letter' as confirmation of the individuals clearance to participate in football.
- Examples of such cases may include, but are not limited to, clinical conditions such as epilepsy, diabetes, asthma or certain conditions which necessitate specific medical treatment which may lead to an increased risk posed by contact sports, such as the use of anticoagulants. An example of the systems in place for such conditions can be seen in the next question in the FAQs.
- Resources such as the Faculty of Sport and Exercise Medicine's 'Moving Medicine' project, found <u>here</u>, provide evidence-based approaches and information for a wide range of clinical conditions and groups.
- A club or football programme may have a duty of care to put in place adequate Medical Emergency Action Plans and safety processes to safeguard an individuals health and welfare. This responsibility is not, however, just for a club or organisers. Individuals (or their parent/guardian) also have a responsibility to look after themselves, be aware of risks and limit the potential for accidents, injury and long-term damage. Please be aware that it is not a mandatory requirement for all clubs to have medical staff in post so please ensure the care provided in the club is adequate for each player's care needs.

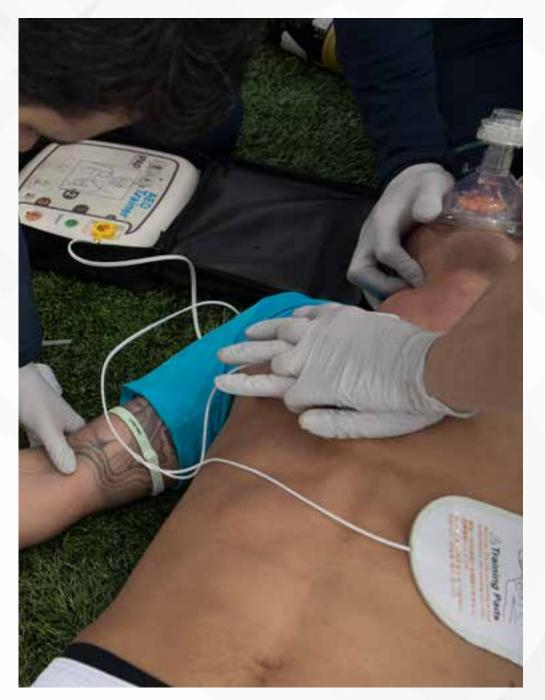


If a player has a medical problem, what systems should be in place for them?

- The club MEAP should include the care required for this player, agreed with the player and/or the parent/carer and all coaching and support staff should be advised on this. This should be signed and agreed at the start of each season.
- The player should have a note from their GP if there are any specific needs or concerns raised by the player or their parents/carer. This may require a parent/carer to be present for the duration of all sessions.
- A parent/carer and participants should carefully consider the support provided at the club as to the suitability of their participation. Not all clubs will be able to offer the same level of care and the responsibility is on the individual to ensure they choose a club that is able to support their needs.
- The player should bring with them their own medication prior to each session and this should be held by a nominated person (named in the MEAP) and collected by the player at the end of each session. Where a player fails to bring their medication to any session they will be unable to participate.
- If the player is feeling ill related to their medical problem, they should not attend sessions and take advice from their own GP or another appropriately qualified medical professional.
- If the player is taken ill during the session due to their medical problem, they will need to stop all activity and seek medical support.

I am a coach and one of my youth team players has a medical condition. How can I help?

- It is important to communicate frequently with the parents and guardians of any under 18s within your club or football programme, in order to understand and support any children with pre-existing medical conditions, injuries or needs.
- Good communication will help to ensure that there is clarity around what steps may be required to maintain each child's welfare and where different responsibilities lie. It will also provide organisations with an opportunity to explain and document any actions that they may be implementing to maintain the wellbeing of the child.
- As a coach, The FA strongly recommends that you undertake first aid training through the <u>Introduction to First Aid in</u> <u>Football (IFAiF) Course</u> and <u>Emergency</u> <u>First Aid in Football (EFAiF) Course</u>.
- Where required, a specific care plan may be needed for individuals who have specific medical needs and may necessitate a parent or guardian being present for training or matches to provide care with this, agreed in advance and documented in the club's Medical Emergency Action Plan (MEAP).
- As a coach it is important that you have access to and understand the club's MEAP for all eventualities. Click <u>here</u> for a template for a club MEAP.





I have been given medication by my doctor for a medical diagnosis. Am I safe to play football?

- When an individual is prescribed a certain emergency medication, this should be available for them whilst they are playing, supporting or officiating. It should be stored safely and with someone with adequate responsibility who can provide this as and when needed by the individual.
- Medications should only be administered by someone with appropriate training, qualifications and knowledge. Any medications should be returned to the individual (or their parent/guardian) after the completion of their session.
- Some medications can be and should be given by lay people with appropriate training in the event of an emergency, such as an Adrenaline pen in anaphylaxis or inhalers in an acute asthma attack but this should be in line with Government legislation.
- Specific clinical queries related to an individual should be directed to the player/officials General Practitioner (GP) who acts as their regular medical practitioner and will be able to support clinical decision making related to sports participation and risk management.
- Individuals taking any medication should have an awareness of the anti-doping regulations for them as individuals. This can be checked through the <u>World Anti-</u> <u>Doping Agency (WADA) Code, UK Anti-</u> <u>Doping (UKAD)</u> and/or FA Anti-Doping.

Who should manage medical data or information held at a football club?

Holding and/or sharing certain information about a person's medical history may be useful in supporting that individual. However, a club, football programme or organisation must ensure that they have a lawful basis for controlling and/or processing any personal data. Medical information may also be deemed to be 'special category data' under the General Data Protection Regulations ("GDPR"). This information can only be used if the relevant controller can demonstrate that it has met one of the limited legal grounds for its use. There may be serious financial penalties for breaching data protection law, therefore it is recommended that you seek independent legal advice before collecting or processing medical information. Further guidance can be found at the Information Commissioner's Office website.

MEDICAL STAFFING AND EMERGENCY CARE PROVISION

What emergency medical provision should we have in place for our football training and matches?

- Whatever the level of facilities and resources, taking steps to ensure the safety of people playing, supporting, officiating and watching sport is fundamental. This responsibility is not just for a club or organisers but individuals also have a responsibility to look after themselves and others, be aware of risks and limit the potential for accidents, injury and long term damage.
- A club or football programme may also have a duty of care to put in place adequate Medical Emergency Action Plans and safety processes to safeguard an individual's health and welfare.
- It may not always be possible to have dedicated medical expertise on hand but it should still be possible to have a basic level of awareness among those present about what immediate action to take, whether that be calling for further assistance from emergency services or administering basic first aid. The Club MEAP will assist in supporting provision in these situations.

- Please check with your league or local County FA for the medical requirements that relate to your level of participation. The FA provides five levels of first aid and medical training in football. More on the courses available can be found here.
- Individual leagues or tournaments, particularly in the professional game, may have their own medical regulations. It is important to familiarise yourself and check compliance with these if participating in these competitions.
- where a club or organisation is keen to hire medical staff they should do so in a formal manner with appropriate consideration to safer recruitment procedures, including the relevant Disclosure and Barring Services (DBS) check, and of an individuals education, training and qualifications for the role, registration with a regulatory body, and safeguarding training. Club medical staff should be compliant with the necessary employment regulations, including adhering to the FA's pitch-side emergency aid qualifications for the appropriate level of football.
- Where a club or organisation is looking to purchase first aid or other medical equipment, it should do so with due consideration of the suitability of the



equipment and its use by appropriately trained personnel. Clubs should follow manufacturer guidelines for maintenance and servicing of any equipment purchased.


- The FA regulations state it is mandatory that all facilities in Steps 1-6 of the game have access to the provision of an Automated External Defibrillator (AED) on site.
- If the AED used by your club or football programme is a public access AED then it is important to reflect on this within your MEAP to detail how you would access this in the event of an emergency.

- The FA has developed an online course to provide additional education and training on the use of AEDs and the topic of sudden cardiac arrest (SCA) in football. This course can be accessed here.
- The Faculty of Sport and Exercise
 Medicine have also produced a position
 statement, which can be used as a
 reference, on the use of AEDs in public
 spaces, found here.
- Where individual players, coaches or support staff are required to have formal education in first aid or emergency medical care, they can find information on courses on <u>The FA website</u>.

The FA provides five levels of medical training for football:

- LEVEL 1: Introduction to First
 Aid in Football (IFAiF) Course
 This is an online course suitable for
 anyone looking to develop their
 knowledge and understanding of
 medical care for players of all ages.
- LEVEL 2: Emergency First Aid
 in Football (EFAiF) Course This
 is a one-day course to raise the
 standard of first aid provision within
 football. It is suitable for coaches,
 players, parents, club officials or
 anyone wishing to be qualified
 in first aid.
- LEVEL 3: Emergency Medical
 First Aid in Football (EMFAiF)
 Course This is a one-day
 course aimed at those with more
 experience, providing advanced
 skills that can be called upon in
 emergency situations.
- Medical Management in Football
 (ITMMiF) Course This twoday course builds on advanced
 immediate care skills and provides
 an experience and certification to
 act as the primary care provider in
 the pre-hospital environment in
 football. This course is only for postgraduate healthcare professionals
 who wish to work in football.
- Medical Management in Football
 (ATMMIF) Course This two-day
 course is the highest medical
 qualification provided by The FA

- and is designed specifically for doctors, physiotherapists or other disciplines responsible for the prehospital care of footballers. This course is only for post-graduate healthcare professionals who wish to work in football.
- The 'Green Guide' is a guide to safety at sports grounds and is recognised as the key document related to safety operations and risk management of sports grounds. For queries related to minimum standards of emergency service provision this guide should act as the reference point. This guide extends beyond first aid to any players. A clubs health and safety officer should have access to this document.
- Further resources can be found here:
 - FIFA 'First Aid Manual and Related Healthcare Issues for Football'
 - FIFA 'Football Emergency
 Care Manual'



ENVIRONMENT AND WEATHER

In extremes of weather, what can we do to make football safer?

- Football is the most popular sport played globally. As such it is played in most geographic locations, including at different altitudes and under varying climatic conditions which include heat, cold, humidity, wind and other weather conditions.
- The human body maintains a constant core temperature range through thermoregulation. Extreme weather conditions, especially heat and cold, can trigger physiological responses that can impact performance and be a risk to health.
- In extreme heat, players are at risk of suffering from heat-stress disorders such as heat cramps, heat exhaustion or heat strokes. Learning on how to manage this can be gained through the Emergency-First Aid in Football (EFAiF) Course.
- In extreme cold, players can be at risk of injuries from hypothermia to frostbite when their bodies experience excessive heat loss.

- FIFA has developed guidelines for the professional game to prevent or mitigate this risk. These guidelines rely on an assessment of the Wet Bulb Globe Temperature (WBGT) to measure the weather conditions. The WBGT is a composite temperature calculated from several relevant parameters such as air temperature, humidity, sun exposure or wind speed. It is recognized and monitored by FIFA before matches using a special temperature device.
- As a WBGT is not easy to measure, these guidelines are not easily replicated in the grassroots or youth game and so referees, coaches, managers, players and volunteers should err on the side of caution in extremely high temperatures and try to mitigate risk by introducing cooling/hydration breaks and by playing early or late in the day to avoid peak temperatures.
- FIFA's guidelines on extreme heat are that if there is a WGBT of more than 32°c (89.6 degrees Fahrenheit) cooling breaks are mandatory in both halves of a match, around the 30th minute and 75th minute. The decision on whether to suspend or cancel the match is at the discretion of match officials and competition organisers.



- The pitch condition and its impact on health and safety is within the scope of the match officials responsibilities but should be taken into account when assessing if a training session or match is safe.
- If there are concerns about the environment and its suitability or safety then those should be raised and discussions involving all parties (referees, coaches, managers, players and volunteers) should take place to decide on what additional measures are put in place to safeguard health
- and wellbeing. **Note**: the final decision of whether the pitch/conditions are playable rests with the referee.
- More information can be found in 'Football Emergency Care Manual' in the chapter on environmental injuries in football.

If it is a very hot and sunny day, what can we do at the club to protect the health of participants?

- If agreed with the referee and both coaches that the game should take place, additional stoppages should be in place. Water breaks can occur at time intervals or after natural stoppages if the ball is out of play or following a team goal.
- Water bottles can be placed around the pitch for players to drink from during the game as required (please be aware of the consequences of sharing water bottles on the risk of spreading infection).
- For further information, see below:
 - Ice and cooling/wet towels can be provided in the dug out.
 - Areas of shade should be available for substitutes and during half-time.
 - It is advisable to wear and re-apply sunscreen regularly during a sunny or hot day. The sun-screen should have a high sun-protection factor (SPF) of at least 30 to protect against UVB and at least 4-star UVA protection.
 - The use of a hat by those on the sidelines (e.g substitutes, coaches, spectators) to shield the head and face will also protect from direct exposure from the sun.

- Players should be educated on the risk of dehydration and heat illness and advised if they feel dizzy, are unable to concentrate or unduly fatigued they should let you know immediately.
- Players should be monitored closely for signs of fatigue and substituted if any sign or symptom is visible.
- Players should be advised to hydrate immediately after the session and drink at least one-two litres of water. Isotonic drinks can be provided during a game/session but be aware if players are not used to drinking anything other than water this can cause stomach upset and should be avoided in these circumstances.
- Where there is any doubt or concern as to the suitability of participation, even if the Wet Bulb Globe Temperature (see previous page) has not reached the temperature as advised by FIFA, then the game should not go ahead.





EQUIPMENT, KIT AND TECHNOLOGIES

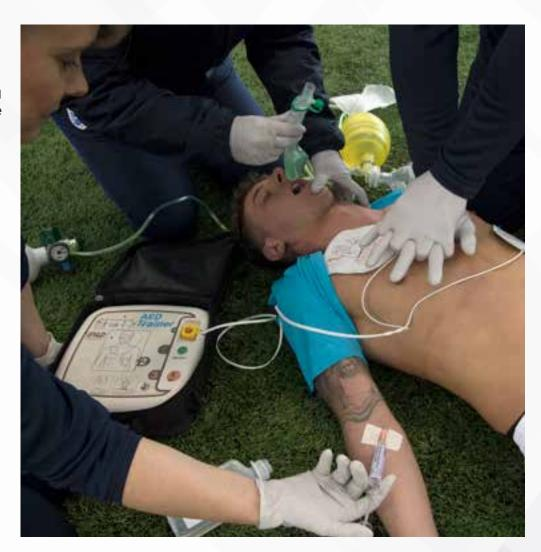
What are the compulsory pieces of equipment for football?

- The basic compulsory equipment of a football player compromises a jersey or shirt with sleeves, shorts, socks, shinguards and footwear.
- A player must not use equipment or wear anything that is dangerous.
 Non-dangerous protective equipment, for example head-gear, facemasks and knee and arm protectors made of soft, lightweight padded material are permitted as are sports spectacles.
 - IFAB Laws of the Game Law 4:
 The Players Equipment
 - FIFA Equipment Regulations

Can I wear additional medical equipment whilst actively involved in football?

 There will be instances and individual cases where a player, official or other support staff will require certain equipment (such as medical piercings or wearable medical devices) for their health due to a diagnosed medical condition. In such circumstances, the individual should request a 'doctors letter' from their own GP stating that the equipment in question cannot be removed for sport. This is only to be used for medical reasons. This letter should be stored appropriately at the club, football programme or organisation and shown to the referee or session lead before any football activities.

- Where medical devices are worn they may need to be covered to keep them and other players safe from harm.
- Mouthguards can be worn during football and a <u>position statement</u> covering their use has been written by the Faculty of Sport and Exercise Medicine in conjunction with the Faculty of Dental Surgery and the Royal College of Surgeons of England.
- The responsibility is with the individual (or their parent/guardian) to get the signed GP declaration and to provide a copy to the club or organisation for evidential use.
- Where appropriate, an additional risk assessment may be required from the club or football programme with whom the individual is registered.



OTHER INFORMATION AND SUPPORT SERVICES

What pre-participation screening should take place before playing football?

- Physical activity and exercise can come with risk and some may have conditions or lifestyles that make participating in sport more prone to harm.
- Although screening is not mandatory by law in the UK or by the FA, it has become an increasing requirement for some sports events.
- Cardiac Risk in the Young (CRY) offers subsidised ECG and Echocardiogram screening to young people between the ages of 14 and 35. If there has been a young (under 35) sudden death in the family, the family is entitled to be screened on the NHS.
- Many organisations use a questionnaire to screen participants, such as the Physical Activity Readiness Questionnaire (PAR-Q) to uncover any potential health or lifestyle issues prior to exercise. The questionnaire is short and easy to administer and if it reveals an issue then further review with a participants GP is advised.

- GPs are increasingly asked to complete medicals for sporting events that enable patients to participate in sport. Your GP may request payment for such services.
- Used appropriately, pre-participation screening may be able to help in the risk assessment for a football player or official and may help identify risk factors for harm, injury or illness.

What bereavement services are available in football?

- The FA has a <u>Catastrophic Incident</u>
 <u>Referral Form</u> accessible online and completed via the County FA as a means of referral.
- There are various bereavement services available to children who have experienced bereavement including <u>Child Bereavement UK</u> and <u>Grief Encounter</u>.
- For the parents of a young player
 who dies tragically, Cardiac Risk in the
 Young (CRY) can offer bereavement
 services through peer-to-peer support.
 There are also booklets written for
 bereaved families explaining more about
 conditions which can cause a sudden
 cardiac death.



What do I need to know about concussion?

- Awareness of the impact of concussion and how it should be treated has improved over recent years.
- The FA has published concussion guidelines designed for those who manage head injuries in football, from clubs, to schools, to parents and doctors.

 More information can be found here.
- Footballers who sustained a suspected concussion, either during training or in a game, should immediately be removed from the pitch and not allowed to return until the appropriate treatment has been administered.

The FA recommends that all coaches should complete the England Football Learning's **free concussion guidelines course** annually.

Is heading a football safe?

- The FA has introduced heading guidelines to provide grassroots clubs, coaches and players with the recommended guidance for training sessions. This covers youth football and the amateur game.
- This guidance can be found online <u>here</u> along with similar guidance for the professional game.
- Following the publication of the FA and PFA funded FIELD study, carried out by the University of Glasgow and published in 2019, The FA established the independently chaired research taskforce to advise on future research and football's response to research findings.
- There was no evidence in the FIELD study to suggest that heading the ball was the cause to the link with incidence of degenerative neurocognitive disease, but to mitigate against any potential risks the updated heading guidance was produced in parallel with UEFA's medical committee.

- The updated <u>heading guidance</u> includes:
 - Heading guidance in training for all age groups between under-6 and under-18.
 - No heading in the foundation phase (primary school children).
 - Graduated approach to heading training for children in the development phase between under-12 to under-16.
 - Required ball sizes for training and matches for each age group.
- The FA has been granted approval from the International Football Association Board (IFAB) to introduce a new trial to remove deliberate heading in football matches across under-12 level and below in England from the start of the 2022/23 season.

This decision was made as the heading guidance in training we introduced last year was well received and we want to align matches with training in these age groups.

Reducing heading at this level can support the development of more skilful players who are able to stay on the ball when in possession, contributing to the improved technical ability of our young players.

The change will also mitigate against any potential risks that may be linked to heading the ball while more research is ongoing in this area.





The Football Association Wembley Stadium London HA9 0WS

T: +44 (0)800 169 1863

F: +44 (0)800 169 1864

W: TheFA.com