



INTRODUCTION The FA National Game The State of the Game





The purpose of this document is to provide the latest headline figures on grassroots football participation in the National Game*, including the number of teams, clubs, leagues, and an estimated number of players, as well as some information on the football workforce (coaches, referees, volunteers), and football facilities.

This document also aims to answer the most frequently asked questions we receive on a regular basis from internal FA departments, external partners and the media.

Football has the highest participation of any team sport in the country. The Football Association's traditional remit has covered the structured game - or 'affiliated' football - which comprises over 119,000 teams (approximately 1.8m children and adults) playing in over 1,200 leagues.

The National Game Strategy (NGS) is The FA's plan for grassroots football and over the coming years aims to sustain and increase participation, develop grassroots players, provide better training and playing facilities and support the football workforce (paid staff and volunteers). Since 2008, working with our County FAs we have grown by over 13.000 affiliated teams.

We report on affiliated team numbers in January each year, and for the latest figures relating to the delivery of The FA National Game Strategy, please refer to the latest NGS progress report which is available upon request.

The FA is interested in supporting other forms of the game which have not traditionally fallen under the affiliated umbrella, and this document outlines the scale of the wider recreational game.

Using this document

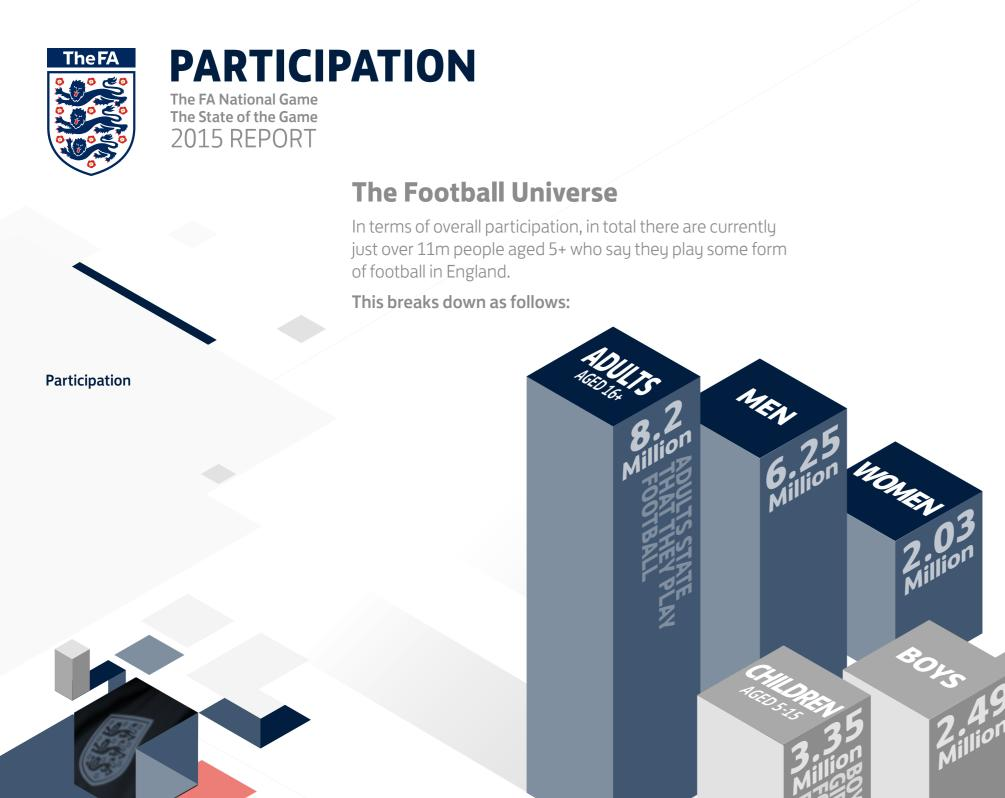
It is imperative that the figures in this document are used when preparing press releases and communicating with partners to ensure consistency across The FA Group.


County FAs can also use this document and as a basis upon which to develop their own reports if required, alongside other resources provided e.g. infographics. This 'State of the Game' report will be updated regularly and each season to include the latest figures from affiliated football and findings from the Active People Survey and The FA's own research into participation.

- * The National Game refers to all football from the Football Conference and below i.e. the National League System and the grassroots game including youth football.
- ** Not including Small Sided leagues of which there are approximately 500 affiliated through County FAs and others through national providers such as Powerleague

















PARTICIPATION The FA National Game The State of the Game 2015 REPORT

Affiliated Football

The breakdown of the 119,000 teams playing in affiliated football in England is outlined in the next slide. In terms of player numbers, we do not currently have a system to measure and track individual players (the Whole Game System is



MINI SOCCER アプアアアアアアア

ププププププププププププププ プ.プ.プ.プ.

プププププププププププププププ

DISABILITY FOOTBALL **プ**プププププププププ

アアアアアアアア



Participation

PARTICIPATION The FA National Game

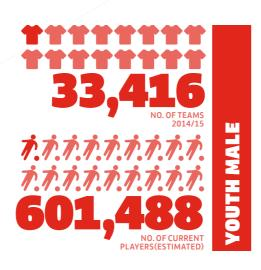
The State of the Game 2015 REPORT




Participation

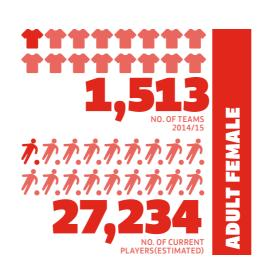


Affiliated Football

























Affiliated Football – format breakdown detail and analysis

Youth Football

- In Mini Soccer, there has been a 17.9% increase in the number of teams since the 10/11 season.
- Youth Male teams have increased by 6.96% since the 10/11 season.
- The number of Youth Female teams has started to increase once more following a peak in 09/10 season.
- Please note that the figures above do not include school teams. There were 17,795 school teams playing in national competitions in 13/14 season, broken down as follows:

- Mini Soccer – 7,267

- Boys – 7,976

- Girls – 2,552

- These school teams are affiliated to either the English Schools Football Association (ESFA) or Independent Schools FA (ISFA).
- 2014/15 figures for school teams will be available in July 2015.









Affiliated Football – format breakdown detail and analysis

Adult Male

- The number of affiliated adult male teams has been declining steadily for the last 5 seasons (from 30,701 in 2009/10 to 27,770 now).
- The estimated number of players in affiliated adult male football is 666,480 compared to the Active People Survey figure of 1,777,800 playing weekly.
 - This suggests that 38% of all adult male players are involved in affiliated football, with the vast majority (62%) playing recreationally.
 - There are an additional 1,200 adult male teams playing in Further and Higher Education. These teams are either affiliated to the Association of Colleges (AoC) or British Universities & Colleges Sport (BUCS).






Affiliated Football – format breakdown detail and analysis • The number of adult female teams has grown by 5.29% since the • The estimated number of players in affiliated adult female football is 27,234 compared to the Active People Survey figure of 119,600 playing weekly. - This suggests that 23% of all adult female players are involved in affiliated football, with the remainder playing recreationally. - There are 335 adult female teams playing in Further and Higher Education. - 2.89m women and girls play and 211,700 play on a monthly basis.



Affiliated Football – format breakdown detail and analysis

Disability Football

- There has been an increase in the number of disability football teams from 1,100 to over 1,700 over the last five seasons.
- The estimated number of players in affiliated disability football is 17,210.
- When compared to the Active People Survey figure of 100,300, this suggests that 17% of all players in disability football are involved in affiliated provision.



Participation



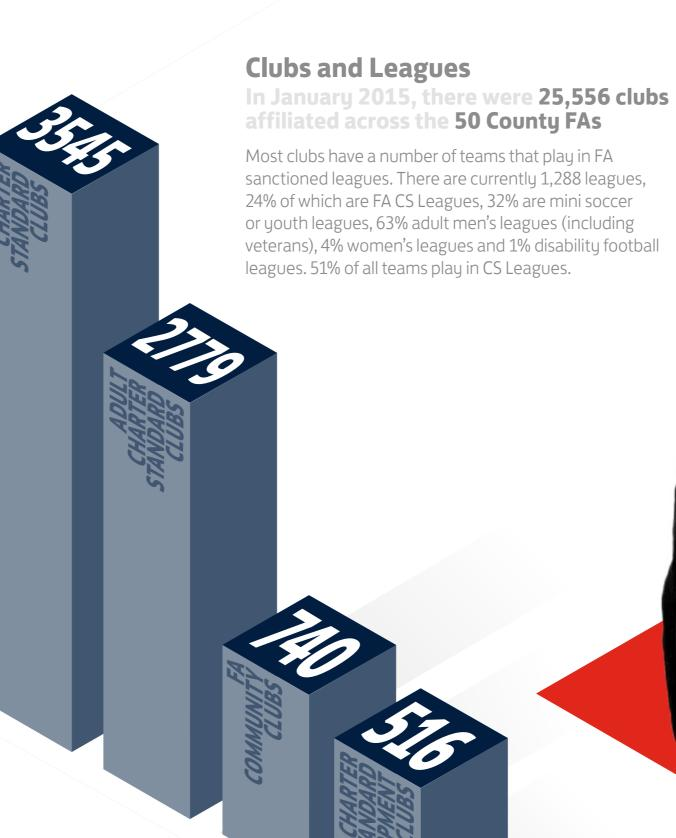




















The results showed that overall, 52% of games were played on a Sunday and 36% on Saturdays. However, there are differences within the youth and adult game as outlined below, and also variations within different areas of the country and within County FAs.

We have recently completed some national analysis of when football is played.

















YOUTH FOOTBALL





















Coaches

The FA is committed to developing the quality of the coaching workforce in order to meet the needs of the modern game. The FA Chairman's England Commission report identified coaching and coach development in England as a key issue and it will continue to be a priority in the future, building on the progress made in recent years.

The following statistics provide an overview of the current number of FA qualified coaches in England as at March 2015. It must be stressed that The FA's aim is not simply to provide more coaches, but to develop a greater number of quality coaches. In total since 1998, The FA have awarded more than 83,000 coaching qualifications with UEFA accreditation.

The FA also runs specialist courses in

Goalkeeping, Futsal, disability football, Developing Defenders, Developing Midfielders and Developing Forwards. Details are available on request or via **http://www.TheFA.com/FALearning**

NUMBER OF QUALIFIED FOOTBALL COACHES SINCE 1998 - AS AT 31ST MARCH 2015'

ADVANCED FA YOUTH AWARD	N	158	157	1
FA YOUTH AWARD		1,213	1,163	50
YOUTH AWARD MODULE 3 'DEVELOPING THE PLAYER'		1,350	1,292	58
YOUTH AWARD MODULE 2 'DEVELOPING THE PRACTICE'		9,190	8,544	646
YOUTH AWARD MODULE 1 'DEVELOPING THE ENVIRONMENT'		16,787	15,492	1,295
UEFA PRO LICENCE (FA LEVEL 5)		223	219	4
UEFA A LICENCE (FA LEVEL 4)		1,333	1,308	25
UEFA B LICENCE (FA LEVEL 3)		9,742	9,419	323
UEFA C LICENCE (FA LEVEL 2)	N	72,583	68,290	4,293
FA LEVEL 1 AWARD IN COACHING FOOTBALL		316,160	285,025	31,135
QUALIFICATION		TOTAL NUMBER	MALE	FEMALE






Workforce

To support qualified coaches we are proud that we have over 37,000 members of the FA Licensed Coaches' Club – 'the largest coaches club in the World'. Collectively during the last season, the Licensed Coaches' Club membership undertook over 570,000 hours of Continued Professional Development, and we are on track in 2015 to exceed 1 million hours of further education. Continued coach engagement and support is absolutely fundamental to developing better coaches, and the FA Licensed Coaches' Club is a free benefit and true commitment from The FA to support coaches above and beyond that of merely qualifying as a coach at different levels.

This year following a successful pilot, we have 289 coach mentors supporting 589 Charter Standard Clubs as well as targeted support to develop more women coaches and Black and Minority Ethnic coaches.

Further information on all FA education and coach support can be found at









Workforce



- It is an aspiration of the National Game Strategy for there to be a registered and competent referee appointed for every game.
- There are 10 levels of refereeing. We measure the number of referees at Levels 0-8 as only referees at this level are active and qualified. Level 9 referees are trainees, and Level 10 are inactive.
- The FA Referee Development Programme forms a major part of The FA's initiative to recruit, retain and develop referees involved in 11-a-side football.
- Since the 2008/09 season the total number of active referees has grown by 15%, and there has been a 40% rise in the number of female referees.

The current 14/15 figures are as follows:









Workforce



Volunteers

- There are many volunteers in football in the form of coaches, referees, club and league officials and also those undertaking less formal volunteering roles within the game such as putting the nets up, catering or fundraising. These individuals make grassroots football happen week in, week out.
- It is estimated that there are currently 500,000 volunteers involved in grassroots football (source: FA Participation Tracking Study February 2015).
- This is the number of people who state they are generally helping out to support participation in the game (source: FA Participation Tracking Study).
- Sport England research undertaken in 2002 estimated that there were 430,000 club-based volunteers involved in football.
- For more information, visit http://www.thefa.com/yourgame







In order to grow the game as well as retain existing participants, it is essential that we can provide new places to play and continue to improve existing facilities wherever possible.

Since 2001, The FA along with its funding partners (the Premier League and Government via Sport England) has invested into and delivered over £800m of facility improvements across over 1,600 projects.

Since the start of the National Game Strategy in 2008, alongside our national and local funding partners, we have grant assisted over £463m total investment into facilities through the Football Foundation.

The locally accessible football facility stock in England comprises:

- 33,500 grass pitches, some with changing facilities
- 639 Third Generation (3G) Artificial Grass Pitches (AGPs)

The FA estimates that more than 83% of grassroots football is played on publicly owned and managed facilities (52% Education and 31% local authority), source – Sport England Active Places 2012.

In 2013 The FA launched a National Facilities Strategy outlining our key investment priorities up to 2015, mapping out how we are building, protecting and enhancing facilities

http://www.thefa.com/News/my-football/facilities/2013/feb/national-facilities-strategy-announcement.aspx

During 2014, the FA Chairman's England Commission prioritised the area of grassroots football facilities with the aim to 1) reduce football's reliance on local authority subsidies, 2) build significantly more AGPs and improve the quality of grass pitches/the built environment 3) build a sustainable model to make this change happen.

For more information, visit http://www.thefa.com/my-football/more/facilities-home and http://footballfoundation.org.uk/funding-schemes/premier-league-the-fa-facilities-fund/

